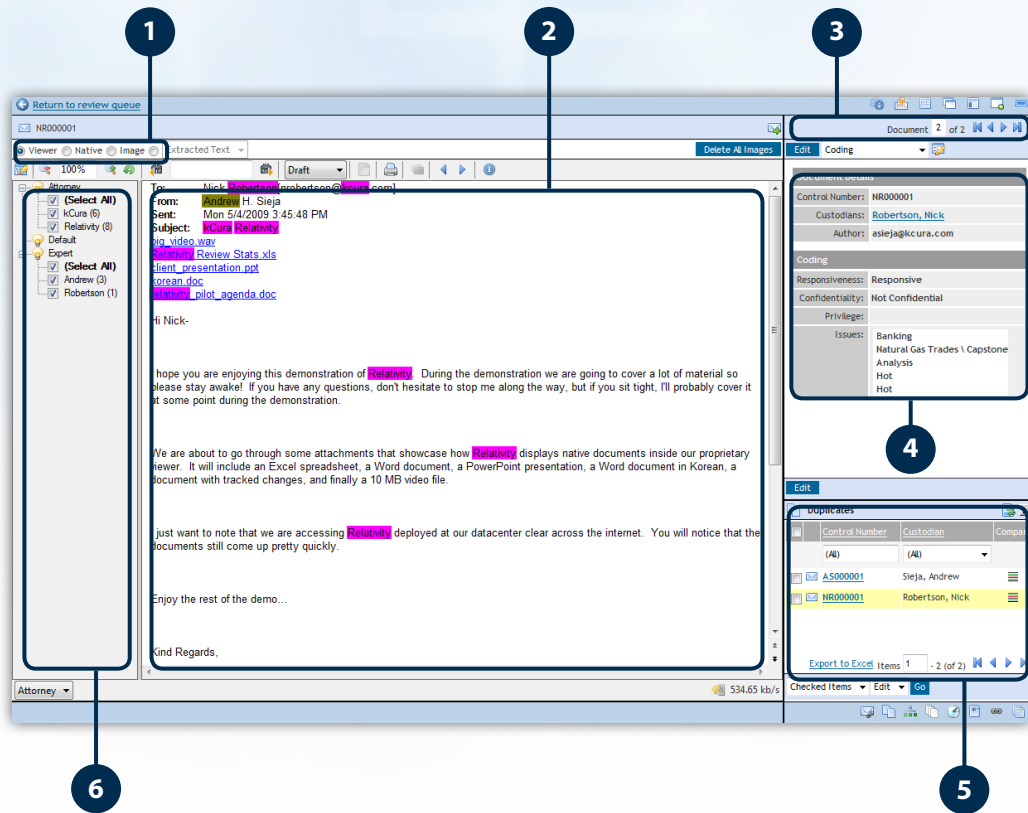




Core Reviewer Interface



CORE REVIEWER INTERFACE AREAS

1	Document View Selector	Select which form of the current document you would like to display in the viewer
2	Viewer	Displays the current document in the selected form
3	Navigation Bar	Browse through documents
4	Layouts	Customizable coding forms for viewing and editing a document's fields
5	Related Items Pane	Identify and act on documents related to the active document
6	Persistent Highlight Sets	See the number of and jump to key terms

CORE REVIEWER INTERFACE TOGGLE OPTIONS

	Displays the keyboard shortcuts legend
	Enables and disables keyboard shortcuts
	Shows/Hides the document list from the Core Reviewer Interface
	Docks/Undocks the viewer from the Core Reviewer Interface
	Flips the Viewer from the left side of the window to the right (or vice-versa)
	Pops out a static standalone version of the Viewer
	Shows/Hides tab strip

NATIVE FILE VIEWER OPTIONS

	Persistent Highlight Sets
	Reset to default size
	Locate terms within viewer
	Draft (draft version) Normal (normal version) Preview (print preview)
	Fit to window (preview only)
	Highlight within an image
	Print the document
	Moves to next or previous hit
	Displays the viewer version number

TRANSCRIPT VIEWING OPTIONS (FOR TRANSCRIPTS ONLY)

	Shows/Hides transcript word index
	Shows/Hides right-click tag list on transcripts

Relativity®

Image Viewer

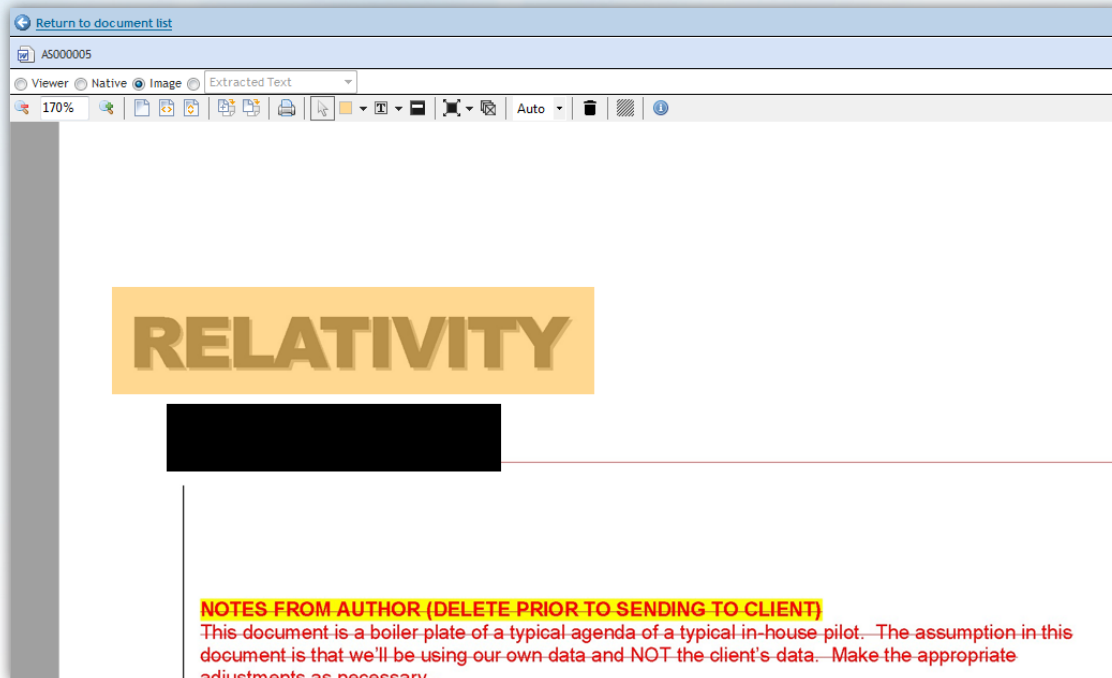


















IMAGE VIEWER OPTIONS

 100%	Change view from 10-300%
	Fit actual, fit width, and fit height
	Rotate all pages (+) or one page 90 degrees clockwise
	Print the current document with normal or transparent redactions and annotations
	Select within a document
	Highlight within an image
	Apply a solid black redaction
	Apply a cross redaction
	Apply a text redaction
	Apply a white, bordless redaction
	Apply an inverse redaction
	Apply a full-page redaction on one or a range of pages; multiple formatting options are available
	Apply a redaction to multiple pages
Auto	Change the font size of a text redaction
	Delete one or multiple redactions
	Changes markup from visible, transparent, and hidden (doesn't delete redactions)
	Displays the viewer version number